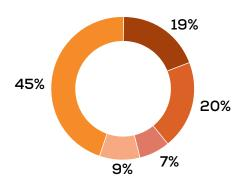


### ATTENDEES BY INSTITUTION TYPE

# 13%

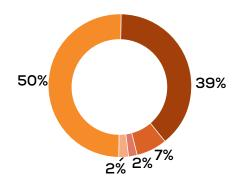
Banks/Credit Unions/Thrifts Government Agency Holding Companies

## ATTENDEES BY ASSET SIZE



Less than \$250M 7% \$250 - \$499M 20% \$500M - \$999M 19% \$1B - \$4.99B 45% \$5B or Greater 9%

#### ATTENDEES BY JOB FUNCTION



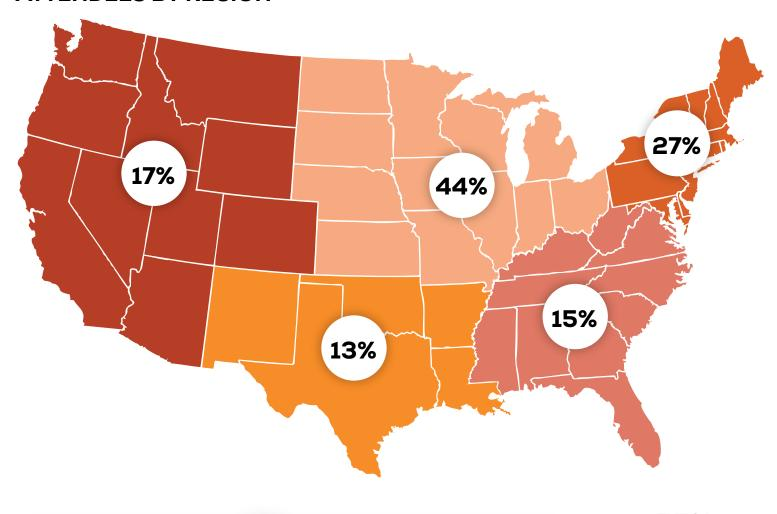
Accounting/Finance 50%
Executives 39%
Other 7%
Auditors 2%
Marketing/Operations/Sales 2%

#### **ATTENDEES BY REGION**


86%

13%

1%



55%
OF ATTENDEES WERE
FINANCIAL SERVICE
PROFESSIONALS



**45%**OF ATTENDEES
WERE AFFILIATES